

# X4M06 Datasheet

## **X4 Radar Development Kit**

XeThru Datasheet by Novelda AS

Rev.A - Preliminary - September 10. 2018

#### **Summary**

X4M06 is a radar development kit for the XeThru X4 SoC. It is an assembly of the X4SIPO2, X4A04 and XTMCUO2 products.



# **Table of Contents**

List of Features	3
Order Information	
Physical Dimensions	
Antenna	
Connectors	
16-pin XeThru Interface Connector	
USB Connector	
Programming Connector	
16-pin XeThru Radar Connector	
Hardware Revisions	7
Identifying HW revision	7
X4M06 Revision 2	7
X4M06 Revision 3	8
Schematics, Bill of Material and PCB Layout	
Support and Resources	8
Disclaimer	8




# 1 List of Features

- Development kit for XeThru X4 UWB radar SoC
- Designed for KCC/MIC compliant TX center frequency
- Assembly of X4SIP02, X4A04 and XTMCU02




X4M06 side view



X4M06 top view





X4M06 bottom view

#### 1.1 Order Information

Order Code	Item Description	MOQ	MPQ
X4M06	X4M06 Radar Development Kit	1	1

MOQ: Minimum Order Quantity

MPQ: Minimum Package Quantity

# 2 Physical Dimensions

Refer to datasheets of X4SIP02, X4A04 and XTMCU02 for a description of physical dimensions of the X4M06.

# 3 Antenna

X4M06 has two differential antennas optimized for the X4 UWB radar SoC, one for transmit and one for receive. The antennas are directional patch antennas with integrated WiFi filter (filtenna) optimized for frequencies between 7.25 and 10.2 GHz with a typical opening angle of 65° azimuth and elevation.



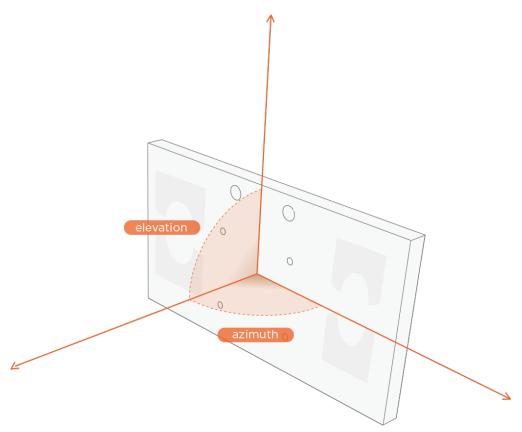
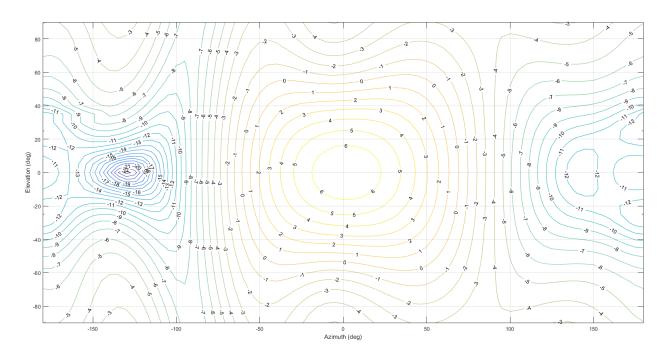


Illustration of 0° azimuth and 0° elevation



Antenna gain (dB). Max gain is 6.75 dB



## **4 Connectors**

### 4.1 16-pin XeThru Interface Connector

The 16-pin header is compatible with other XeThru sensors such as X4M02 and can be used to power and communicate with X4M06. I/O voltage is 3.0V. Refer to the XTMCU02 schematics and the Microchip SAM S70 datasheet for additional details of operation.

Pin	Name	Туре
1	VDD_EXT	Power, 3.3 - 5.5V
2	GND	Power
3	MOSI/RX	I/O
4	MISO/TX	I/O
5	SCLK	I/O
6	nSS	I/O
7	nRESET	Input with pull-up
8	IO7/WAKEUP	I/O
9	IO8/SWCLK	I/O
10	IO9/SWDIO	I/O
11	IO1	I/O
12	IO2	I/O
13	103	I/O
14	104	1/0
15	105	1/0
16	106	I/O

#### **4.2 USB Connector**

USB micro type B connector supporting USB 2.0 High Speed. This connector can be used to power and communicate with X4M06.

## 4.3 Programming Connector

The 10-pin Programming Connector is compatible with Microchip's development tools for the Microchip SAM S70 microcontroller used in X4M06 and is intended for programming and debugging of the microcontroller.



## 4.4 16-pin XeThru Radar Connector


A 16-pin socket for connecting the 16-pin header from the X4A04 antenna board.

#### Pin descriptions

Pin	Name	Pin	Name
1	VDD3V	2	GND
3	QSPI_SCLK/SPI_SCLK	4	GND
5	QSPI_IOO/SPI_MOSI	6	GND
7	QSPI_IO1/SPI_MISO	8	GND
9	QSPI_IO2	10	GND
11	QSPI_IO3	12	GND
13	QSPI_nSS/SPI_nSS	14	X4_ENABLE
15	X4_GPIO1	16	X4_GPIO2

# **5 Hardware Revisions**

# 5.1 Identifying HW revision



#### How to identify HW revision of X4M06

For detailed descriptions of X4SIP02, X4A04 and XTMCU02 hardware, see their respective datasheets.

#### **5.2 X4M06 Revision 2**

Uses the following boards:

X4SIP02 Revision 3



- X4A04 Revision 1
- XTMCU02 Revision 3

#### 5.3 X4M06 Revision 3

Uses the following boards:

- X4SIP02 Revision 4 Added shield box to comply with FCC modular approval
- X4A04 Revision 1
- XTMCU02 Revision 4 MCU clock source changed from crystal to oscillator circuit

# 6 Schematics, Bill of Material and PCB Layout

Schematics, bill of material and PCB layout files for X4M06, X4SIP02, X4A04 and XTMCU02 can be downloaded from www.xethru.com.

# 7 Support and Resources

Development support, resources, links to development partners and resellers can be found on Novelda's web site www.xethru.com.

## 8 Disclaimer

Novelda<sup>™</sup>, XeThru<sup>™</sup> and others are registered trademarks or trademarks of Novelda AS. Other terms and product names may be trademarks of others.

DISCLAIMER: The information in this document is provided in connection with Novelda products. No license, express or implied, by estoppel or otherwise, to any intellectual property right is granted by this document or in connection with the sale of Novelda products. EXCEPT AS SET FORTH IN THE NOVELDA TERMS AND CONDITIONS OF SALES LOCATED ON THE NOVELDA WEBSITE, NOVELDA ASSUMES NO LIABILITY WHATSOEVER AND DISCLAIMS ANY EXPRESS, IMPLIED OR STATUTORY WARRANTY RELATING TO ITS PRODUCTS INCLUDING, BUT NOT LIMITED TO, THE IMPLIED WARRANTY OF MERCHANTABILITY, FITNESS FOR A PARTICULAR PURPOSE, OR NON-INFRINGEMENT. IN NO EVENT SHALL NOVELDA BE LIABLE FOR ANY DIRECT, INDIRECT, CONSEQUENTIAL, PUNITIVE, SPECIAL OR INCIDENTAL DAMAGES (INCLUDING, WITHOUT LIMITATION, DAMAGES FOR LOSS AND PROFITS, BUSINESS INTERRUPTION, OR LOSS OF INFORMATION) ARISING OUT OF THE USE OR INABILITY TO USE THIS DOCUMENT, EVEN IF NOVELDA HAS BEEN ADVISED OF THE POSSIBILITY OF SUCH DAMAGES. Novelda makes no representations or warranties with respect to the accuracy or completeness of the contents of this document and reserves the right to make changes to specifications and products descriptions at any time without notice. Novelda does not make any commitment to update the information contained herein. Unless specifically provided otherwise, Novelda products are not suitable for, and shall not be used in, automotive applications. Novelda products are not intended, authorized, or warranted for use as components in applications intended to support or sustain life.



SAFETY-CRITICAL, MILITARY, AND AUTOMOTIVE APPLICATIONS DISCLAIMER: Novelda products are not designed for and will not be used in connection with any applications where the failure of such products would reasonably be expected to result in significant personal injury or death ("Safety-Critical Applications") without a Novelda officer's specific written consent. Safety-Critical Applications include, without limitation, life support devices and systems, equipment or systems for the operation of nuclear facilities and weapons systems. Novelda products are not designed nor intended for use in military or aerospace applications or environments unless specifically designated by Novelda as military-grade. Novelda products are not designed nor intended for use in automotive applications unless specifically designated by Novelda as automotive-grade.